## COGNEX

# **IN-SIGHT LASER PROFILER**

The In-Sight® laser profiler is a measurement system used to verify dimensionality for gauging, inspection and ID applications. The In-Sight laser profiler is configured using the In-Sight EasyBuilder® user interface. This intuitive, easy-to-use software makes it simple for manufacturing and quality engineers to develop, deploy and support accurate and reliable measurements on the factory floor.

The In-Sight laser profiler is set up and deployed in 4 easy steps:

### 1. Acquire Profile

Accurate profiles are critical to the success of any application. With a click of a button, profile optimization technology renders the most accurate outline of your part.

### 2. Locate Object

Positional uncertainty is a practical consideration in all production lines. Sophisticated object detection technology minimizes the need for costly fixturing and ensures measurements are performed in the correct location.

#### 3. Measure

In-Sight EasyBuilder simplifies measurement configuration for factory engineers. The flexible In-Sight laser profiler toolset extracts features, constructs reference points, counts key features, and verifies whether a product has been manufactured within tolerance.

#### 4. Communicate Results

Once results have been achieved, measurements are sent to a PLC or an overall pass/fail is sent directly as a discrete output. Profiles and measurements can be stored on the controller for downstream analysis or quality control logging.




DS1000 Series Laser Displacement Sensor

In-Sight VC200 Multi Smart Camera Vision Controller

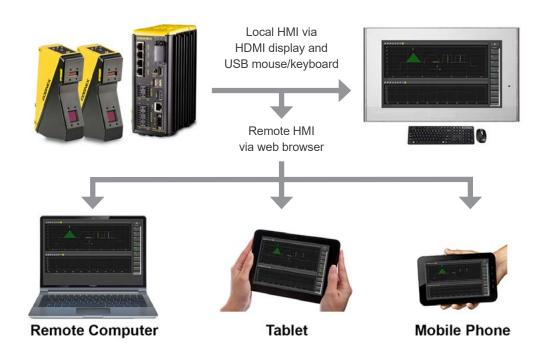
### **How a Laser Profiler Works**

The In-Sight laser profiler generates an accurate 2D profile of an object along a laser line. The 2D profile provides precise geometric information that can be used to verify that an object is defect-free and meets specifications. The In-Sight laser profiler is easy to use and factory calibrated to ensure accurate and repeatable measurement results.



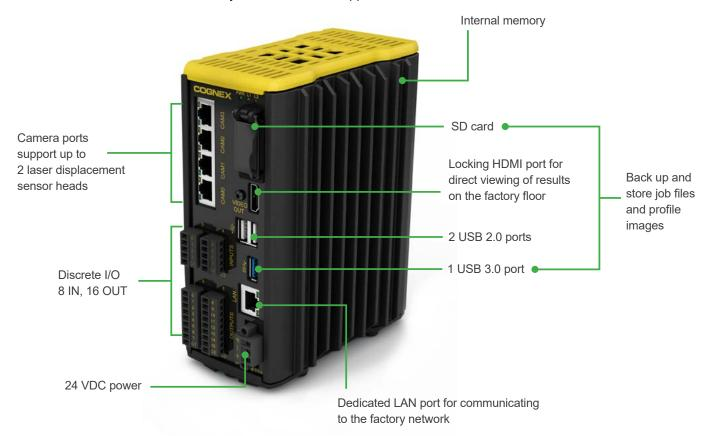
#### Simultaneous HMI Access

The In-Sight laser profiler offers mobile, platform-independent visualization for accessing HMIs (human machine interfaces) from anywhere on the network. An HTML-based user interface allows users to monitor production line activity from any laptop, tablet, smart phone or other mobile device.



### **In-Sight VC200 Vision Controller**

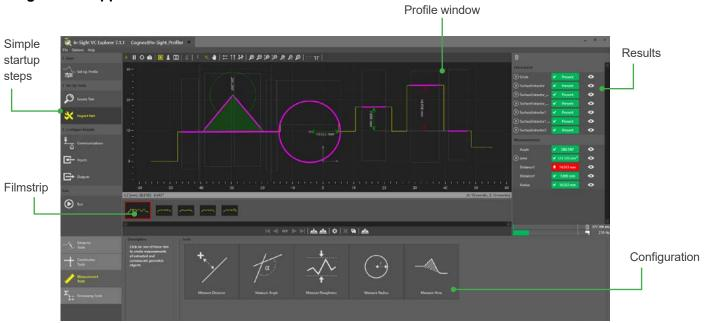
The In-Sight laser profiler is powered by the industrial In-Sight VC200 vision controller which stores and runs your measurement application.

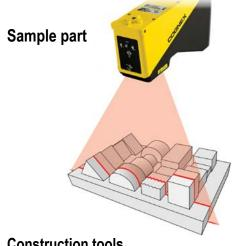


### **In-Sight Profiler Software and Vision Toolsets**

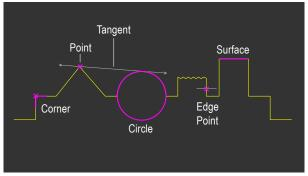
The In-Sight laser profiler uses In-Sight VC Explorer with EasyBuilder to set up and monitor a variety of measurements. The intuitive interface guides operators through a step-by-step setup process allowing both novice and experienced users to configure measurement applications quickly and easily.

#### **Single Head Applications**

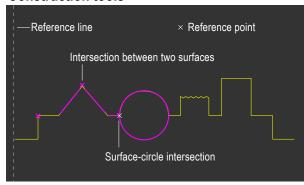




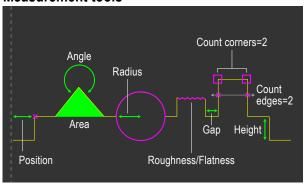
#### **Extraction tools**



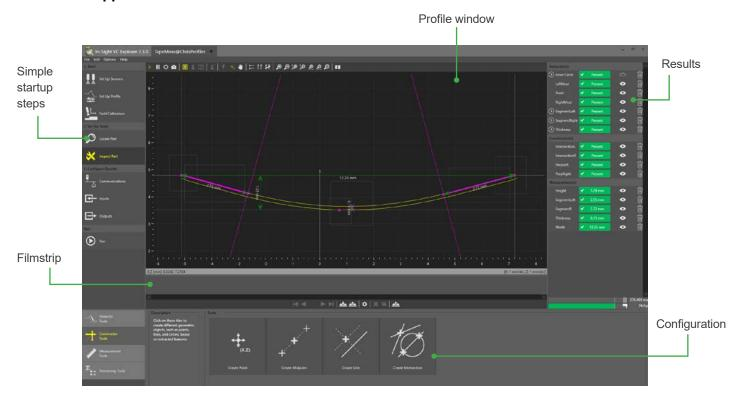
#### **Construction tools**



#### **Measurement tools**

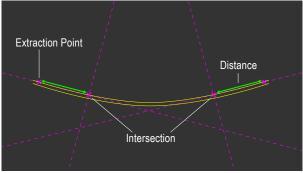


#### **Dual Head Applications**

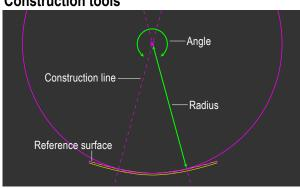




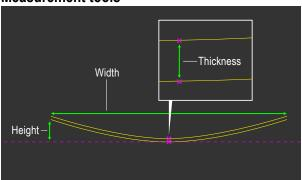
## **Extraction tools**








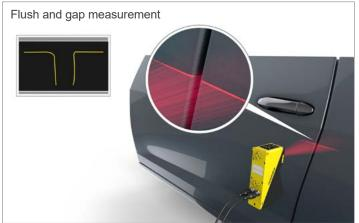
**Measurement tools** 





### **In-Sight Laser Profiler Solutions**

#### **Automotive solutions**

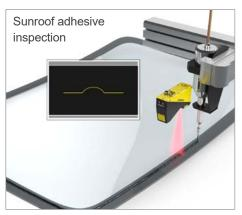




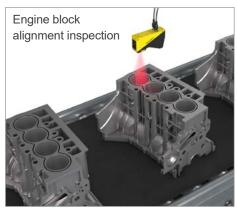



















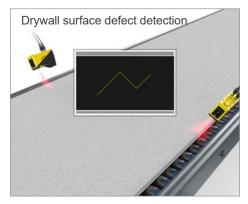
#### **Consumer electronics solutions**





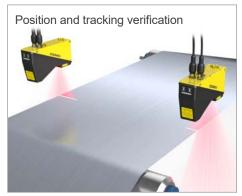



#### **Consumer products solutions**














#### Food/beverage solutions







SPECIFICATIONS		
	Vision Controller	
Supported Cognex devices	DS1050, DS1101, DS1300, DS925B, DS910B	
Job/program memory	8 GB non-volatile flash memory. Unlimited storage via remote network device	
Image processing memory	2 GB SDRAM	
Cooling system	Fanless design	
Inputs	8 optically isolated discrete inputs	
Outputs	16 optically isolated discrete outputs	
Camera ports <sup>1</sup>	2 RJ-45 dedicated Ethernet ports for connecting directly to support laser displacement sensor heads, additionally supplying Power over Ethernet <sup>5</sup>	
LAN port <sup>2</sup>	1 RJ-45 Ethernet port, 10/100/1000 BaseT with auto MDIX. IEEE 802.3 TCP/IP Protocol. Dedicated port for connecting to wide area network	
USB ports <sup>3</sup>	1 host USB 3.0 port (5 Gb/sec.) and 2 host USB 2.0 ports (480 Mb/sec.) ports for connecting storage device. USB drives should be formatted with a FAT32 file system	
SD card slot	1 SD card slot for saving images, run time files and results. SD cards should be USH-I or USH-II and formatted with a FAT32 file system	
Video out port	1 locking HDMI port that provides connection to a display device	
I/O terminal connectors	16–26 AWG, solid or stranded wire. Torque 0.25 Nm (2.2 in-lb)	
24 VDC power connector	14–18 AWG, solid or stranded wire. Torque 0.6 Nm (5.3 in-lb)	
Data logging	Profile and measurement logging to .csv file	
Status LEDs	PWR LED, LED 1, LED 2	
Housing	Aluminum, steel sheet metal, injection-molded housing	
Mounting	Four bottom and four backside M4 x 0.7 threaded mounting holes. The vision controller may be optionally mounted using the accessory wall mounting bracket (BKT-WALL-VC200-01) or to a 35x15 mm DIN rail, using the accessory DIN rail mounting bracket (BKT-DIN-VC200-01)	
Dimensions	178.8 mm (7.04 in) x 142.1 mm (5.59 in) x 75.1 mm (2.96 in)	
Weight	1.45 kg (3.2 lb)	
Current	3.5 A (maximum)	
Voltage	24 VDC ±10%	
Power consumption	84 W (maximum)	
Operating temperature <sup>4</sup>	0 °C to 45 °C (32 °F to 113 °F)	
Storage temperature	-30 °C to 80 °C (-22 °F to 176 °F)	
Humidity	10%–85%, non-condensing (Operating and Storage)	
Altitude	2,000 m (6565 ft)	
Protection	IP30	
Shock (storage and shipment)	30 G, per IEC 60068-2-7EA	
Vibration (storage and shipment)	2 G, 2 hrs/axis (10-500 Hz) per IEC 60068-2-6, FC	
Regulatory compliance	CE, FCC, KCC, TÜV SÜD NRTL, RoHS	

<sup>&</sup>lt;sup>1</sup> To ensure reliable communication using 1000 BaseT operation, the Ethernet cable must not exceed 100 meters.

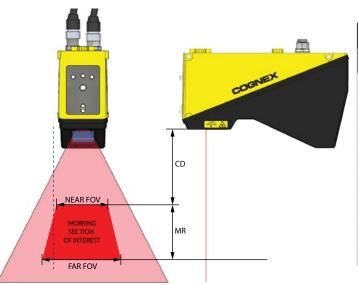
 $<sup>^{2}</sup>$  To ensure reliable communication using 1000 BaseT operation, the Ethernet cable must not exceed 100 meters.

<sup>&</sup>lt;sup>3</sup> Maximum USB port speeds are listed. Actual speeds are dependent on the USB device, which are typically lower.

<sup>&</sup>lt;sup>4</sup> To ensure sufficient ventilation, the vision controller must be mounted with 50 mm of clearance above the vision controller and 50 mm of clearance on both sides. If an adjacent device also produces heat, additional space or cooling is required if air space around the vision controller exceeds 45 °C (113 °F).

 $<sup>^{\</sup>rm 5}$  DS925B and DS910B heads only.

SPECIFICATIONS		
	DS1050, DS1101 and DS1300	
Dimensions	93.3 mm to 115.2 mm (H) x 50 mm (W) x 167.06 mm (L)	
Weight	700 g	
Operating temperature	0 °C to 50 °C (32 °F to 113 °F)	
Storage temperature	-10 °C to 60 °C (-14 °F to 140 °F)	
Maximum humidity	85% (non-condensing)	
Housing	IP65 (with Cognex recommended IP65 Ethernet and power I/O cables)	
Shock	50 gs (11 ms half-Sine pulse)	
Vibration	8 gs (10–500 Hz for 30 minutes)	
Discrete I/O operating limits	Trigger input voltage limits: -24 VDC - +24 VDC Input ON: > 10 VDC (>6 mA) Input OFF: < 2 VDC (<1.5 mA)	
Encoder input specifications	Differential: A+/B+: 5–24V (50 kHz max) A-/B-: Inverted (A+/B+) Single-ended: A+/B+: 5–24V (50 kHz max) A-/B-: +0 VDC=½(A+/B+)	
Power supply	Voltage: +24 VDC (22–26 VDC) Current: 500 mA max	
Scan rate	2.25 kHz	
Software	In-Sight VC Explorer with EasyBuilder	
Ethernet	Gigabit Ethernet interface Integrated link and traffic LEDs Standard M12-8 female connector	
Certifications	CE construction of the con	
Accessories	Ethernet cable: 5m, IP65-rated Power: + I/O + Encoder cable, IP65-rated Mounting bracket Stainless steel enclosure, IP69K-rated for the food industry	
VC200 Controller	High-speed embedded processor Precision I/O Real Time Communications 179 mm x 142 mm x 75 mm	



MODEL COMPARISON						
	DS1050	DS1101	DS1300			
Near Field of View (mm)	43	64	90			
Far Field of View (mm)	79	162	410			
Clearance Distance (mm)	87	135	180			
Measurement Range (mm)	76	220	725			
Laser Class	2M	2M	2M			
Resolution X (mm)	0.042-0.077	0.063-0.158	0.088-0.410			
Resolution Z (mm)	0.004-0.014	0.010-0.052	0.016-0.265			
Linearity	±0.06% FS	±0.08% FS	±0.23% FS			

SPECIFICATIONS		
31 LUII IUATIUNS	DS910B and DS925B	
Dimensions	96 mm (H) x 33 mm (W) x 85 mm (L)	
Weight	380 g	
Operating temperature	0 °C to 45 °C (32 °F to 113 °F)	
Storage temperature	-20 °C to 70 °C (-4 °F to 158 °F)	
Maximum humidity	5–95% (non-condensing)	
Housing	IP65 (with Cognex recommended IP65 Ethernet and power I/O cables)	
Laser power	8 mW (class 2M) 405 nm wavelength	
Encoder input specifications	Single-ended quadrature encoder.  A+/B+ voltage limits: +5 VDC (TTL); +30 VDC (HTL) Input ON: > 2.4 VDC (TTL); > 11 VDC (HTL) Input OFF: < 0.8 VDC (TTL); < 3 VDC (HTL) A-/B-: +0 VDC	
Power supply	Voltage: +24 VDC (11–30 VDC) Current: 500 mA max IEEE 802.3af Power over Ethernet	
Scan rate	1.39 kHz	
Software	In-Sight VC Explorer with EasyBuilder	
Ethernet	Gigabit Ethernet interface Standard M12-8 female connector	
Certifications	Œ	
Accessories	Ethernet cable: 5 m, IP65-rated Power: + I/O + Encoder cable, IP65-rated	
VC200 Controller	High-speed embedded processor Precision I/O Real Time Communications 179 mm x 142 mm x 75 mm	



MODEL COMPARISON					
	DS910B	DS925B			
Near Field of View (mm)	9.4	23.4			
Far Field of View (mm)	10.7	29.1			
Clearance Distance (mm)	52.5	53.5			
Measurement Range (mm)	8	25			
Laser Class	2M	2M			
Resolution X (mm)	0.0073-0.0084	0.0183-0.0227			
Resolution Z (mm)	0.001	0.002			
Linearity	±0.10% FS	±0.17% FS			

Companies around the world rely on Cognex vision and barcode reading solutions to optimize quality, drive down costs and control traceability.

Corporate Headquarters One Vision Drive Natick, MA 01760 USA

#### **Regional Sales Offices**

**Americas** 

North America +1 844-999-2469 +55 (11) 2626 7301 Brazil +01 800 733 4116 Mexico

Europe

+49 721 958 8052 Austria +32 289 370 75 Belgium +33 1 7654 9318 +49 721 958 8052 Germany

+36 30 605 5480 Hungary Ireland +44 121 29 65 163 +39 02 3057 8196 Italy +31 207 941 398 Netherlands Poland +48 717 121 086 +34 93 299 28 14 Spain Sweden +46 21 14 55 88 Switzerland +41 445 788 877 Turkey United Kingdom +90 216 900 1696 +44 121 29 65 163

Asia China India Japan Korea Malaysia Singapore Taiwan Thailand

+66 88 7978924

© Copyright 2018, Cognex Corporation. All information in this document is subject to change without notice. All Rights Reserved. Cognex, In-Sight and EasyBuilder are registered trademarks of Cognex Corporation. All other trademarks are property of their respective owners. Lit. No. DSISLP-01-18