

# PowerTOP – the new generation



"Each step has to be spot on, especially under extremely tough conditions. That's why I rely on PowerTOP plus."






# Reliable

locking slides.

The plugs provide better corrosion protection in aggressive environments and at high degrees of air humidity thanks to nickel-plated contacts. More safety through highly heat-resistant contact carriers.



### Protected:

PowerTOP plus 63A available in IP 44 and IP 67 as well as 125A in IP 67.

# Fast connection



Substantially reduced installation times through largely tool-free installation. Locking slides instead of screws and especially smooth cable gland with integrated strain relief, seal and protection against kinking.





Stable and fast locking without screws. Unlocking only with just a tool according to the regulations.



Comfortable self-locating thread lock between front and back part.



#### Captive:


Molded seals in the connector lid and the front part of the plug.

- Faster installation: Screws are only required for conductor connection with screws (63A) or Allen screws (125A).
- More comfortable installation thanks to more internal space.
- Pilot contact standard with plugs; optionally available for connectors
   (Part number + index P).
- Conductor diameters for 63A from 6–16 mm<sup>2</sup>, for 125A from 25–50 mm<sup>2</sup>.





The proven frame terminals ensure high clamping force and secure contact – even without ferrules on the wires.



Secure contact as well as convenient insertion and withdrawal through SoftCONTACT at 63A and TorsionSpringCONTACT at 125A.

# MENNEKES CEE plugs and connectors PowerTOP plus for use under harsh conditions

#### with highly heat-resistant contact carrier and nickel-plated contacts

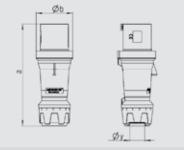
to DIN VDE 0623, EN 60309-2, colour: grey and/or colour code. Enclosure and insert made of **AMAPLAST.** Other voltages and frequencies available on request.

3 4 5 2p+E 3p+E 3p+N+E		Ampere	Poles	110V 50 a. 60Hz 3p 4p 5p 4h 4h 4h	230V 50 a. 60Hz 3p 4p 5p 6h 9h 9h	<b>400V</b> 50 a. 60Hz 3p 4p 5p 9h 6h 6h	<b>500V</b> <b>50 a. 60Hz</b> 3p 4p 5p 7h 7h 7h	
Si.	Plug PowerTOP plus	63 63 63	3 4 5	3210	<b>3212</b> 3249	3252 3258	3255	
	Product group 2219, type 3258 shown							
	Plug PowerTOP plus	63 63	4	3301 3304	<b>3303</b> 3305	3308 3325	3323	
	♦♦ IP 67 Product group 2220, type 3325 shown	125 125 125	4		3385*	3374* 3381*	3377*	
	Connector PowerTOP plus with SoftCONTACT	63 63 63	3 4 5	3270	<b>3272</b> 3273	3275 3285	3277	
	▲ IP 44 Product group 3219, type 3285 shown	Prod	ucts	with pilot co	ntact: Part n	umber + <b>ind</b>	ex P	
	Connector PowerTOP plus 63A: with SoftCONTACT 125A: with TorsionSpringCONTACT	63 63 63	3 4 5	3401 3404	<b>3403</b> 3405	3408 3425	3423	
	<b>▲</b> IP 67	125 125 125	4		3457*	3469* 3480*	3472*	
	Product group 3220, type 3425 shown	Prod	ucts	with pilot co	ntact: Part n	umber + <b>ind</b>	ex P	

<sup>\*</sup>Until the PowerTOP plus are available for 125A, the reliable PowerTOP plugs and connectors are delivered with external strain relief.

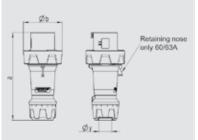


Highly heat-resistant contact carrier, frame terminals, nickel-plated contacts, cable gland with integrated strain relief, seal and protection against kinking, enclosure with thread lock, two safety slides



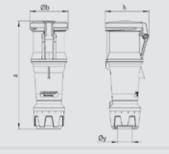
Drawing	Amp.			
2 MB 228	Poles	3	4	5
Dim. in mm	ā	250	250	250
	οъ	90	93	90
0	y [max]	36	35	36
Terminal for co	nd. cross	6	6	6
section (mm <sup>-</sup> ) r	ninmax.	-16	-15	-16

Highly heat-resistant contact carrier, frame terminals, nickel-plated contacts, cable gland with integrated strain relief, seal and protection against kinking, enclosure with thread lock, two safety slides



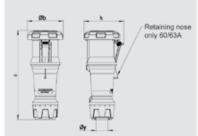
Drawing	Amp.		63		125				
2 MB 227	Poles	3	4	Ş	3	4	5		
Dim. in mm	a	250	250	250	290	290	290		
	ОЬ	111	111	111	128	128	128		
Oy [max]		36	36	36	49	49	49		
Terminal for co	nd. cross	- 6	6	6	25	25	25		
section (mm²) n	nin, max.	-16	-16	-16	-50	-50	-50		

**Highly heat-resistant contact carrier, frame terminals,** cable gland with integrated strain relief, seal and protection against kinking, enclosure with thread lock, two safety slides



Drawing	Amp.		63	
3 MB 71	Poles	3	4	5
Dim. in mm	a	268	268	268
	٥ь	95	95	95
	h	109	109	109
e	y [max]	36	.35	36
Terminal for co	nd. cross	6	5	6
section (mm²) n	ninmax.	-16	-15	-16

**Highly heat-resistant contact carrier, frame terminals,** cable gland with integrated strain relief, seal and protection against kinking, enclosure with thread lock, two safety slides



Drawing	Amp.		63			125	
3 MB 70	Poles	3	4	5	3	4	5
Dim. in mm	a	270	270	270	310	310	310
	٥ь	109	109	109	121	121	121
	h	121	121	121	133	133	133
0	y [max]	36	35	36	49	49	49
Terminal for co	nd. cross	6	6	6	25	25	25
section (mm²) r	ninmax.	-16	-15	-16	-50	-50	-50



# PowerTOP Xtra

Extra slip-proof. Extra shock-resistant. Extra protected. For even better grip and enhanced impact resistance, MENNEKES presents PowerTOP Xtra. Through its unique rubber coating and the characteristically nubbly contact surface, PowerTOP Xtra offers improved protection and grip – even with working gloves and under humid conditions, snow or dirt.

Interested? Ask us about PowerTOP Xtra!



#### **Robust:**

Improved impact resistance, even better protection through unique rubber coating.

## MENNEKES CEE plugs and connectors PowerTOP Xtra

Other voltages an frequencies on request.

3 4 !		Ampere	Se	<b>110V</b> 50 a. 60Hz	<b>230V</b> 50 a. 60Hz	<b>400V</b> 50 a. 60Hz	<b>500V</b> 50 a. 60Hz	<b>&gt;50-500V</b> 100-300Hz	<b>&gt;50-500V</b> 300-500Hz
2p+E 3p+E 3p+	N+E	Am	Poles	3p 4p 5p 4h 4h 4h	3p 4p 5p 6h 9h 9h	3p 4p 5p 9h 6h 6h	3p 4p 5p 7h 7h 7h	3p 4p 5p 10h 10h 10h	3p 4p 5p 2h 2h 2h
C.	Plug PowerTOP Xtra with rubber coated enclosure and grip Other technical dates as PowerTOP plus version	63 63 63	4	13101	<b>13102</b> 13105 13111	13106 13112	13107		
	⚠ IP 44 Product group 2215, type 13112 shown								
	Plug PowerTOP Xtra with rubber coated enclosure and grip Other technical dates as PowerTOP plus version	63 63	4	13201 13204 13210	<b>13202</b> 13205 13211	13203 13206 13212	13207 13213	13208	13209
	Product group 2216, type 13212 shown	125 125 125	4	13215* 13217* 13223*	<b>13216*</b> 13218* 13224*	13219* 13225*	13220* 13226*		13227*
	Connector PowerTOP Xtra with rubber coated enclosure and grip Other technical dates as PowerTOP plus version	63 63 63	4	14101	<b>14102</b> 14105 14111	14106 14112	14107		
	▲ IP 44 Product group 3215, type 14112 shown	Prod	ucts	with pilot co	ntact: Part ni	umber + <b>ind</b>	ex P		
	Connector PowerTOP Xtra with rubber coated enclosure and grip, nickel plated contacts Other technical dates as PowerTOP plus version	63 63 63	4		14128	14129 14131	14130		
	▲ IP 44 Product group 3215, type 14128 shown								
	Connector PowerTOP Xtra with rubber coated enclosure and grip Other technical dates as PowerTOP plus version	63 63	4	14201 14204 14210	<b>14202</b> 14205 14211	14203 14206 14212	14207 14213	14208	14209 14214
	♦♦ IP 67 Product group 3216, type 14212 shown	125 125 125 Prod	4 5	14215* 14217* 14223* with pilot co	14216* 14218* 14224* ntact: Part no	<b>14219*</b> <b>14225*</b> umber + <b>ind</b>	14220* 14226* ex P		14227*
	Connector PowerTOP Xtra with rubber coated enclosure and grip, nickel plated contacts Other technical dates	63 63 63	4		14228	14229 14231	14230		
	as PowerTOP plus version  IP 67  Product group 3216, type 14228 shown	125 125 125	4		14232*	14233* 14235*	14234*		

<sup>\*</sup>Until the PowerTOP Xtra are available for 125A, the reliable PowerTOP plugs and connectors are delivered with external strain relief.



MENNEKES Elektrotechnik GmbH & Co. KG Industrial plugs and sockets

Aloys-Mennekes-Str. 1 D-57399 Kirchhundem / Germany

Tel. +49 (0) 27 23 / 41-1 Fax +49 (0) 27 23 / 41-2 14 E-Mail info@MENNEKES.de Internet www.MENNEKES.de

Refer to our brochures and catalogues to keep up to date. Download the latest versions from our website in practical PDF format or request print copies by phone or E-Mail.



**AMAXX®.**A new approach to receptacle combinations.



**Screwless connections.** For CEE plugs, connectors and receptacles.



**Industrial Ethernet.**Perfect solution for energy and



MENNEKES catalogue.



**Distributors. For ceiling, wall and floor.**For energy, data, compressed air and light.



Stainless steel distributors.
Wind and weather proof.
Service stations for power and water. Save operation at any time of the year.



**technology.**Plugs and receptacles for stage, TV, radio and open air events.

For further information please visit our homepage:

### www.MENNEKES.de

Request brochures by phone at:

+49 (0) 27 23 / 41-1

Request brochures by E-Mail to:

service@MENNEKES.de

Service by MENNEKES®.
Always well informed.