Autonics

Ø 16 mm Pilot Lights



Series	L16RR Series		
Installation	Extended		
Shock	500 m/s ² (\approx 30 G) in each X, Y, Z direction for 3 times		
Shock (malfunction)	100 m/s² (≈ 10 G) in each X, Y, Z direction for 3 times		
Vibration	1.5 mm amplitude at frequency of 10 to 55 Hz (for 1 min) in each X, Y, Z direction for 2 hours		
Vibration (malfunction)	1.5 mm amplitude at frequency of 10 to 55Hz (for 1 min) in each X, Y, Z direction for 10 minutes		
Ambient temperature	-15 to 55 °C, storage : -25 to 65 °C (no freezing or condensation)		
Ambient humidity	35 to 85 %RH, storage : 35 to 85 %RH (no freezing or condensation)		
Protection structure	Light unit: IP65 (IEC standard)		
Approval			
Light unit weight	≈ 11.5 g		
Housing weight	$\approx 1.4 \mathrm{g}$		

Rated voltage	5/12/24	5/12/24 VDC== model			
Current consumption	Refer to th	Refer to the below Current consumption table.			
Approval	(€ c ¶\ us	CE c PU us ERE			
Weight	≈ 1.9 g	≈ 1.9 g			
Current consumption	Red	Blue	Green	Yellow	White
SA16-L5 (5 VDC==)	6 to 9 mA	10 to 14 mA	5 to 7 mA	12 to 16 mA	10 to 14 mA
SA16-L12 (12 VDC==)	9 to 14 mA	10 to 15 mA	5 to 9 mA	10 to 16 mA	9 to 14 mA
SA16-L24 (24 VDC==)	15 to 20 mA	20 to 26 mA	16 to 22 mA	27 to 35 mA	23 to 30 mA

Sold Separately

• LED blocks (SA□-L□□□)

• Locking handle (SA□-LH)

Lens remover (SA16-RM)

L16RR Series CATALOG

For your safety, read and follow the considerations written in the instruction manual, other manuals and Autonics website.

The specifications, dimensions, etc. are subject to change without notice for product improvement. Some models may be discontinued without notice.

Features

Compact, space-saving 16 mm installation diameter

Short rear-length size of only 29.5 mm

Ordering Information

This is only for reference. For selecting the specified model, follow the Autonics website. Model is based on light unit+block combination. Light units or blocks are sold separately. In case of block, refer to control switch accessories.

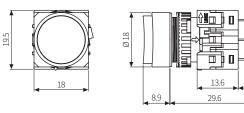
L16RR 0	- 00	4
Light uni	t	Block
Appearance	Button color	
No mark: Round	R: Red	
S: Square	B: Blue	
T: Rectangular	G: Green	
	Y: Yellow	
	W: White	
2 Guard type	O LED block	
- //	5: 5 VDC==	
E: None (extended, round)		
H: Half guard (square / rectangular)	12: 12 VDC==	
	24: 24 VDC===	

Model	Contact block	LED block	
Model	C contact	DC voltage	
L16RR-E 5		1 (5 VDC===)	
L16RR-E 12	-	1 (12 VDC==)	
L16RR-E24		1 (24 VDC==)	
L16RRS-H□5		1 (5 VDC===)	
L16RRS-H 12	-	1 (12 VDC==)	
L16RRS-H 24		1 (24 VDC==)	
L16RRT-H□5		1 (5 VDC==)	
L16RRT-H□12	-	1 (12 VDC==)	
L16RRT-H 24		1 (24 VDC==)	

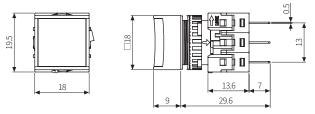
Dimensions

• Unit: mm, For the detailed drawings, follow the Autonics website.

- Panel thickness: $\leq 3.5~\text{mm}$
- L16RR-E (extended, round)



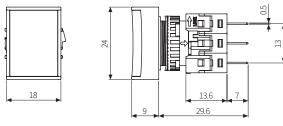
■ L16RRS-H 🗌 (square, half guard)



0.5

 \sim

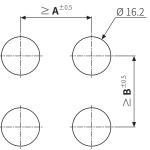
■ L16RRT-H 🔲 (rectangular, half guard)



Terminal pin



Panel cut-out



	Α	В
Round	20	21
Square	20	21
Rectangular	25	21