Pressure Gauge for General Purpose/ With Limit Indicator

G46/GA46 Series ROHS







G46-10-02M-C

Be sure to read the precautions on page 891 for selection and mounting.

Standard Specifications

Model			G46	GA46		
Туре			Back side thread	Vertical side thread		
Port size (1)			R 1/8, R 1/4 (Option M: with M5 female thread)			
Fluid (2) (4)			Air			
Indication	precisio	n ⁽⁵⁾	±3% F.S. (F	(Full span)		
	Case (Surfac	ce treatment)	Rolled steel (Electrodeposition coating black)	Stainless steel (Black melamine painted)		
Material	Clear cover (3)		Polycarbonate Part no.: G46-00-00-4	Polycarbonate Part no.: G46-00-00-3		
	Stud (Surface treatment)		Aluminum die-casted (Black disulfide molybdenum coated)	Brass		
	Bourdon tube		Brass			
Weight (kg)			0.05	0.075		
Attachment: C With cover ring		С	Part no.: 1305104-1A			
assembly	ıınıy	C ₂	Part no.: 1305104-9A	_		

Model (Standard)

Model	Pressure range ⁽¹⁾ MPa	Indication unit	Connection thread	Note
G46-2-01/02	0 to 0.2			
G46-4-01/02	0 to 0.4		_ 1 / 1 /	
G46-7-01/02	0 to 0.7		R 1/8, 1/4	
G46-10-01/02	0 to 1.0	MD-		
G46-2-01 to 02M	0 to 0.2	MPa		_
G46-4-01 to 02M	0 to 0.4		R 1/8, 1/4	
G46-7-01 to 02M	0 to 0.7		M5 (Female thread)	
G46-10-01 to 02M	0 to 1.0			
GA46-10-01 to 02	0 to 1.0		R 1/8, 1/4	

Note 1) Do not apply pressure more than the maximum display pressure. This will cause a malfunction.

Model (Made to Order) Other versions of this unit can be made on a Made-to-Order basis. Please consult with SMC for details, as delivery times may be extended.

Model	Pressure MPa	range ⁽¹⁾	Indication unit	Connection thread	Note
G46-2-01 to 02-C/C2	0 to 0.2	—			
G46-4-01 to 02-C/C2	0 to 0.4	_		51/1/	
G46-7-01 to 02-C/C2	0 to 0.7			R 1/8, 1/4	With cover ring assembly
G46-10-01 to 02-C/C2	0 to 1.0	_	МРа .		
G46-2-01 to 02M-C/C2	0 to 0.2	-		R ¹ / ₈ , ¹ / ₄ M5 (Female thread)	
G46-4-01 to 02M-C/C2	0 to 0.4	_			
G46-7-01 to 02M-C/C2	0 to 0.7	_			
G46-10-01 to 02M-C/C2	0 to 1.0	_			
G46-P2-01 to 02-X30 (2)	0 to 0.2	0 to 30			_
G46-P10-01 to 02-X30 (2)	0 to 1.0	0 to 150	MPa, psi R	R 1/8, 1/4	
G46-P2-01 to 02-C/C2-X30 (2)	0 to 0.2	0 to 30		H /8, /4	With cover
G46-P10-01 to 02-C/C2-X30 (2)	0 to 1.0	0 to 150			ring assembly
G46-15-02	0 to 1.5	_	MPa	R 1/4	_

Note 1) Do not apply pressure more than the maximum display pressure. This will cause a malfunction. Note 2) Under the New Measurement Law, products for overseas use only (SI unit type for use in Japan).



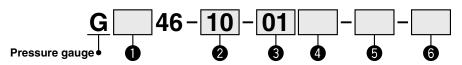
Note 1) When mounting a pressure gauge, use caution not to tighten excessively. Excessive tightening will cause product to be damaged. Use a pipe tape for sealing.

Note 2) Not applicable to water as fluid because its stub is made from aluminum die-casting. Water may cause corrosion and block the air passage.

Note 3) Clear cover: G46-00-00-4 is not compatible with G46-00-00-3.

Note 4) Avoid freezing as this may cause a malfunction. Note 5) The guaranteed temperature range is 23°C ±5°C.

How to Order



			0		
	Symbol	Description	Туре		
	Cymbol	Becomption	G46	GA46	
			Back side thread	Vertical side thread	
	+				
	2	0.2 MPa	•	•	
	4	0.4 MPa	•	•	
	7	0.7 MPa	•	•	
	10	1.0 MPa	•	•	
Max. display pres	15	1.5 MPa	•	•	
Iviax. display pres	P2 (1)	0.2 MPa, 30 psi	○ (2)	○(2)	
	P4 (1)	0.4 MPa, 60 psi	○ (2)	○(2)	
	P7 (1)	0.7 MPa, 100 psi	○ (2)	○(2)	
	P10 (1)	1.0 MPa, 150 psi	○ (2)	○(2)	
	P15 (1)	1.5 MPa, 220 psi	○ ⁽²⁾	○(2)	
	+				
3 Connection thre	01	R 1/8	•	•	
Connection till	02	R 1/4	•	•	
	+				
4 Option	Nil	_	•	•	
4 Option	M (3)	With M5 (Female thread)	•	_	
	+				
	Nil	Without cover ring assembly	•	•	
5 Attachment	С	Clear cover has no protrusion. (Clear cover is irremovable.)	•		
	C2	Clear cover has protrusion. (Clear cover is removable.) The wrench flats protrude.	•	_	
	+			•	
	Nil	_	•	•	
6 Special specification	X2	Stud parts Nickel plated	(5)	•	
specification	X30	Both MPa and psi	○ ⁽²⁾	○ ⁽²⁾	

Note 1) This symbol must be used with Special specification "X30."

Note 2) O: Under the New Measurement Law, products for overseas use only (SI unit type for use in Japan).

Note 3) To use the pressure gauge with M5 (female thread), attach the joint when piping the tube. For combinations with the special specification products, please consult SMC separately.

Note 4) When wetted parts with the stainless steel specifications are needed, use the G46-□-□-SRB.

Note 5) When necessary, please contact SMC.

G

GS

PPA

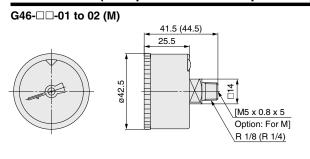


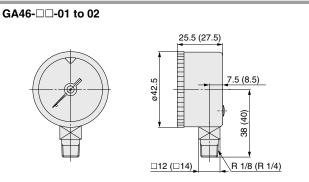


Pressure Gauge for General Purpose/With Limit Indicator G46/GA46 Series

Dimensions (Except Made-to-Order products)

 \ast The dimensions in ($\,$): Connecting thread R 1/4

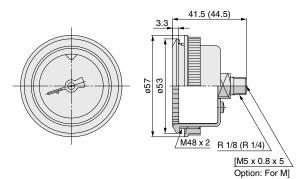




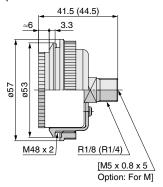
G46-□□-01 to 02 (M)-C G46-□□-01 to 02 (M)-C2

With cover ring assembly (For panel mount)

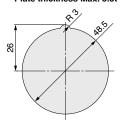
Type C (Clear cover is not removable.)



Type C2 (Clear cover is removable. The wrench flats protrude.)



Panel fitting dimensions Plate thickness Max. 3.5t



G

GS

PPA