OMRON

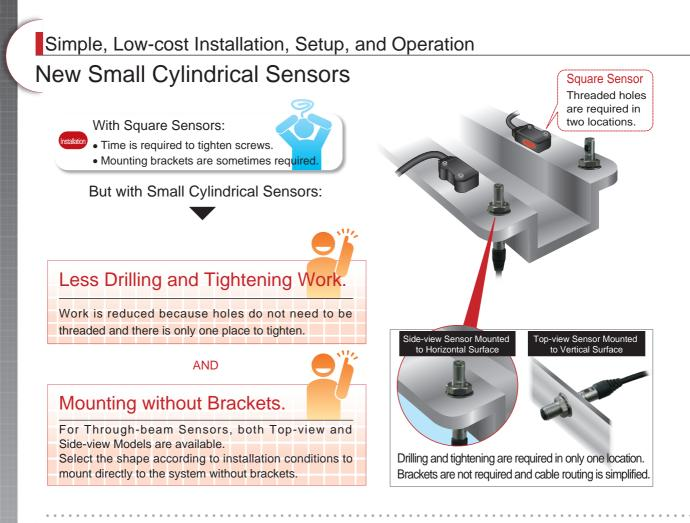
Ultracompact, Ultrathin Photoelectric Sensors with Built-in Amplifiers

The Improved E3T Series

Makes Mounting and Installation Simpler and Smoother


Suitable for Applications in the Rechargeable Battery Industry





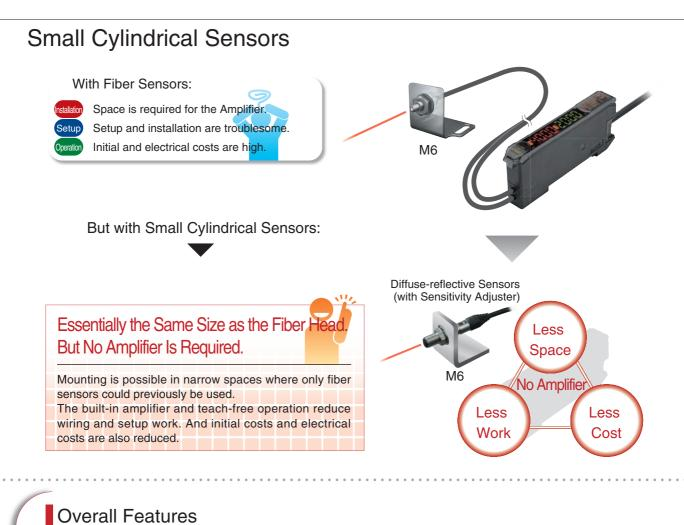
Sure Installation without Stress

Side-view and Flat Sensor Models for M3 Mounting

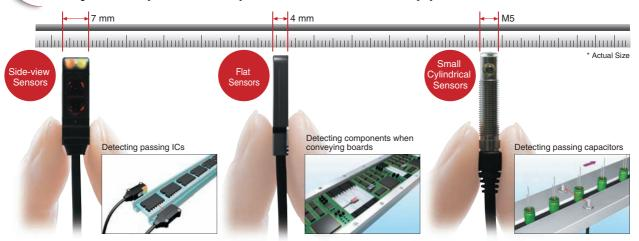


The reliable strength provide sure tightening that will not come loose. Damage from overtightening is also prevented for sure mounting.





Many Compact Shapes for Various Applications



Ideal for Rechargeable Battery Manufacturing Lines

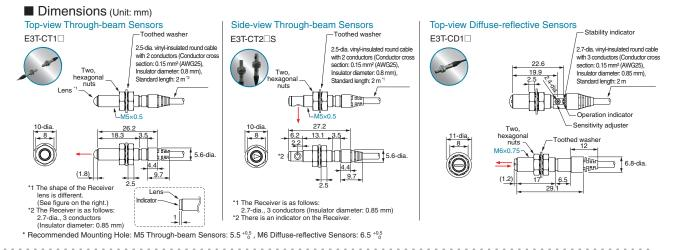
All Metal Parts Are Stainless Steel. No Worries About Conductive Copper Intrusion.

The case, nuts, and washers of the Cylindrical Sensors are all stainless steel, as are the mounting plates and sleeves of the M3-mounting Sensors. Harmful copper, zinc, and nickel plating are not used, enabling reliable application in rechargeable battery manufacturing lines. Stainless-steel screws are also available, for immediate application for rechargeable batteries.



Ordering Information

Small Cylindrical	Sensors				Red I	ight Infrared light	
Sensing method	Appearance	Connection method	Sensing distance	Operation mode	Model		
Sensing metriod					NPN output	PNP output	
Through-beam	and a star		1 m	Dark-ON	E3T-CT12 2M	E3T-CT14 2M	
i niougn-beam	+ +	Pre-wired (2 m)	500 mm	Dark-ON	E3T-CT22S 2M	E3T-CT24S 2M	
Diffuse-reflective (with adjuster)			🗖 3 to 50 mm	Light-ON	E3T-CD11 2M	E3T-CD13 2M	

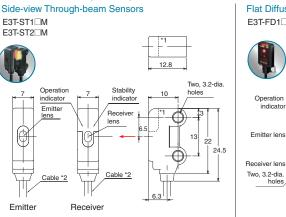


M3-mounting Sensors

Sensing method	Appearance	Connection method	Sensing distance	Operation mode-	Model	
			Sensing distance		NPN output	PNP output
		-	1 m	Light-ON	E3T-ST11M 2M	E3T-ST13M 2M
			(Dark-ON	E3T-ST12M 2M	E3T-ST14M 2M
Through-beam *1 *2			300 mm	Light-ON	E3T-ST21M 2M	E3T-ST23M 2M
			300 mm	Dark-ON	E3T-ST22M 2M	E3T-ST24M 2M
Diffuse-reflective		Pre-wired (2 m)	5 to 30 mm Dark-ON	Light-ON	E3T-FD11M 2M	E3T-FD13M 2M
				Dark-ON	E3T-FD12M 2M	E3T-FD14M 2M
			Ligh	Light-ON	E3T-SL11M 2M	E3T-SL13M 2M
Convergent-reflective			5 to 15 mm	Dark-ON	E3T-SL12M 2M	E3T-SL14M 2M
			5 to 30 mm	Light-ON	E3T-SL21M 2M	E3T-SL23M 2M
			5 to 30 mm	Dark-ON	E3T-SL22M 2M	E3T-SL24M 2M

*1. The model number of the Emitter is expressed by adding an "L" to the set model number in the table. Example: E3T-ST11-L 2M The model number of the Receiver is expressed by adding a "D" to the set model number in the table. Example: E3T-ST11-D 2M Orders for individual Emitters and Receivers are accepted. (Modifications are required for some models.)
*2. Infra-red models are also aveailable. For details, refer to your OMRON website.

Dimensions (Unit: mm)



Flat Diffuse-reflective Sensors E3T-FD1 M

12.6

Stability indicator

23.4

26.5

0.5

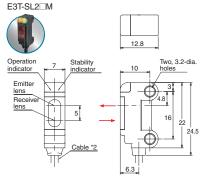
2.5

14.75

Cable *2



Red light



*1. The dotted line indicates the Receiver. *2. 4-dia. vinyl-insulated round cable with 2 or 3 conductors (Conductor cross section: 0.1 mm² (AWG27),Insulator diameter: 0.7 mm), Standard length: 2 m

Ø

For Through-beam Sensors, the Emitter has two conductors and the Receiver has three conductors. Diffuse-reflective Sensors and Convergent-reflective Sensors have three conductors.

4.2

10

é

Accessories

Name	Applicable Sensor	Model	Quantity	Remarks	
Slits for Through-beam 0.5 dia.		E39-S76A	One each for Emitter and Receiver (2)	Sensing distance 100 mm	
Side-view Sensors 1 dia.	E3T-ST1⊡M	E39-S76B		Sensing distance 300 mm	
M3 Mounting Bracket for Side-view Sensors *	E3T-SOOM	E39-L166		Nut plate provided	
M3 Mounting Bracket for Flat Sensors	E3T-FD	E39-L167			
M3 Back-mounting Spacer for Flat Sensors	E3T-FD	E39-L168	1	Use this Spacer when mounting a Sensor from the back.	
M3 SUS304 Screw Set for Flat Sensors	E3T-FD	E39-L170	Two bolts with hexagonal hole (M3x6)		
M3 SUS304 Screw Set for Side-view Sensors *	E3T-SOOM	E39-L171	Two each of the following: Bolt with hexagonal hole (M3×15), Hexagonal nuts, Spring washers, Flat washers		
M2 SUS304 Screw Set for Flat Sensors *	E3T-F	E39-L172	Two bolts with hexagonal hole (M2×6)	The screw set that is provided with the Sensor is zinc-plated steel. Use this SUS Screw Set	
M2 SUS304 Screw Set for Side-view Sensors	E3T-S	E39-L173	Two each of the following: Bolt with hexagonal hole (M2x12), Hexagonal nuts, Spring washers, Flat washers	when stainless steel is required.	

* For a Through-beam Sensor, order one Bracket or Screw Set for the Emitter and one for the Receiver.

Ratings and Specifications

Sensing method		Throug	gh-beam		Diffuse-reflective		Convergent-reflective		
Appeara		Side-view		Cylindrical type		Cylindrical type	Flat	Side-view	
Appeara	ance	Side	-view	Top-view Side-view		Top-view	Га	Side-view	
NDN	Light-ON	E3T-ST11M	E3T-ST21M			E3T-CD11	E3T-FD11M	E3T-SL11M	E3T-SL21M
NPN	Dark-ON	E3T-ST12M	E3T-ST22M	E3T-CT12	E3T-CT22S		E3T-FD12M	E3T-SL12M	E3T-SL22M
PNP	Light-ON	E3T-ST13M	E3T-ST23M			E3T-CD13	E3T-FD13M	E3T-SL13M	E3T-SL23M
PNP	Dark-ON	E3T-ST14M	E3T-ST24M	E3T-CT14	E3T-CT24S		E3T-FD14M	E3T-SL14M	E3T-SL24M
Sensing	distance	1 m	300 mm	1 m	500 mm	3 to 50 mm (100 × 100 mm white paper)	5 to 30 mm (50 × 50 mm white paper)	5 to 15 mm (50 × 50 mm white paper)	5 to 30 mm (50 × 50 mm white paper)
Standar sensing		Opaque, 2-mm dia. r	min.	Opaque, 4-mm dia. min.	Opaque, 5-mm dia. min.				
object (ty		Opaque, 2-mm dia.					0.15-mm dia. (sensing distance 10 mm)		
Hysteresi (white pa	s per)			-		15% or less of the sensing distance	6 mm max.	2 mm max.	6 mm max.
	nal angle	Emitter: 2 to 20°, Red	ceiver: 2 to 70°	Receiver: 2°	Receiver: 10°				
Light sou (wavelen	rce gth)	Red LED (650 nm)		Red LED (630 nm)	Red LED (625 nm)	Infrared LED (870 nm)	Red LED (650 nm)		
Power su	upply voltage	12 to 24 VDC ±10%,	ripple (p-p) 10% max.						
Current consum		30 mA max.(Emitter: 10 mA max.,		30 mA max. (Emitter: 15 mA max., Receiver: 15 mA max.)		20 mA max.			
Control	htrol output Load power supply voltage: 26.4 VDC max. Load current: 50 mA max. (residual voltage: 2 V max. for load current of 10 to 50 mA 1 V max. for load current of less than 10 mA), Open-collector output		Load power supply voltage: 30 VDC max. Load current: 80 mA max. (residual voltage: 1 V max.) Open-collector output		Load power supply voltage: 26.4 VDC max. Load current: 50 mA max. (residual voltage: 2 V max. for load current of 10 to 50 mA, 1 V max. for load current of less than 10 mA), Open-collector output				
Protectio	on circuits	Power supply and control output reverse polarity protection Output short-circuit protection		Power supply reverse polarity protection Output short-circuit protection		Power supply and control output reverse polarity protection Output short-circuit protection Mutual interference prevention			
Respon	se time	Operate or reset: 1	ms max.	Operate or reset: 0.5 ms max.			Operate or reset: 1 ms max		
Ambient	illumination	Incandescent lamp	: 5,000 lx max.	Incandescent lamp: 3,000 lx max.		Incandescent lamp: 5,000 lx max.			
Ambient tempera	ture range	Operating: -25 to +55°C Storage: -40 to +70°C (with no icing or condensation)		Operating: -25 to +55°C Storage: -30 to +70°C (with no icing or condensation)		Operating: -25 to +55°C Storage: -40 to +70°C (with no icing or condensation)			
Ambien range	t humidity	Operating: 35% to Storage: 35% to 99 (with no condensation)	5%	Operating or Storage: 35% to 85% (with no condensation)		Operating: 35% to 85% Storage: 35% to 95% (with no condensation)			
Insulatio	n resistance	20 $M\Omega$ min. at 500	VDC						
Dielectr	ic strength	1,000 VAC, 50/60 I	Hz for 1 min.	500 VAC, 50/60 Hz for 1 min.		1,000 VAC, 50/60 Hz for 1 min.			
Vibration (destruc	n resistance tion)	10 to 2,000 Hz, 1.8 amplitude or 300 n each in X, Y, and 2	n/s ² for 0.5 hours	10 to 55 Hz, 1.5-mm double amplitude for 2 hours eac in X, Y, and Z directions		e for 2 hours each	10 to 2,000 Hz, 1.5-mm double amplitude or 300 m/s^2 for 0.5 hours each in X, Y, and Z directions		
Shock res (destructi			in X, Y, and Z directions	500 m/s ² 3 times each in X, Y, and Z directions			1,000 m/s ² 3 times each in X, Y, and Z directions		
	of protection	IP67 (IEC 60529)		IP65 (IEC 60529)		IP67 (IEC 60529)			
Connec	tion method	Pre-wired (standard	d length: 2 m)						
Weight		Approx. 40 g		Approx. 60 g		Approx. 40 g	Approx. 20 g		
	Case	PBT (polybutylene	terephthalate)	SUS303			PBT (polybutylene	e terephthalate)	
Materials	Display window	Denatured polyaryl	ate	Polysulfone Ep		Ероху	Denatured polyarylate		
	Lens	Denatured polyaryl	ate	Polysulfone			Denatured polyarylate		
Access	ories	Instruction manual	"1	Instruction manual Hexagonal nuts ^{*3} Toothed washers ^{*2}		Instruction manual Hexagonal nuts ^{*4} Toothed washers ^{*4} Adjustment driver ^{*5}	Instruction manual	Instruction manua	14

*1 Order the E39-L171 Screw Set separately if required.
*2 Order the E39-L170 Screw Set separately if required.
*3 A E39-M5 SUS Nut Set is included with the Sensor, but it can also be ordered separately.
*4 A E39-M6 SUS Nut Set is included with the Sensor, but it can also be ordered separately.
*5 A E39-G17 Adjustment Driver is included with the Sensor, but it can also be ordered separately.

E3T-series Sensors M2-mounting Sensors

Sensing method	Appearance	Connection method	Sensing distance	Operation	Moc	lel
Sensing method	Appearance	Connection method	Sensing distance	mode	NPN output	PNP output
		Pre-wired (2 m)	1 m	Light-ON	E3T-ST11 2M *5	E3T-ST13 2M *5
			(Sensitivity Adjustment Unit can be used.)	Dark-ON	E3T-ST12 2M *5	E3T-ST14 2M *5
			300 mm	Light-ON	E3T-ST21 2M	E3T-ST23 2M
Through-beam				Dark-ON	E3T-ST22 2M	E3T-ST24 2M
tter + Receiver) *1 *2			500 mm	Light-ON	E3T-FT11 2M	E3T-FT13 2M
				Dark-ON	E3T-FT12 2M	E3T-FT14 2M
			300 mm	Light-ON	E3T-FT21 2M	E3T-FT23 2M
				Dark-ON	E3T-FT22 2M	E3T-FT24 2M
	I		Using the E39-R4 Reflector provided 200 mm [30 mm] *3	Light-ON	E3T-SR41 2M *3 *5	E3T-SR43 2M *4
Retro- reflective			Using the E39-R37-CA 100 mm [10 mm] *3	Dark-ON	E3T-SR42 2M *3 *5	E3T-SR44 2M *4
Diffuse-	A CONTRACTOR		5 to 30 mm	Light-ON	E3T-FD11 2M *5	E3T-FD13 2M *5
reflective				Dark-ON	E3T-FD12 2M *5	E3T-FD14 2M *5
			5 to 15 mm	Light-ON	E3T-SL11 2M *5	E3T-SL13 2M *5
Convergent				Dark-ON	E3T-SL12 2M *5	E3T-SL14 2M *5
Convergent- reflective			5 to 30 mm	Light-ON	E3T-SL21 2M *5	E3T-SL23 2M *5
		-		Dark-ON	E3T-SL22 2M *5	E3T-SL24 2M *5
	The second se		1 to 15 mm	Light-ON	E3T-FL11 2M *5	E3T-FL13 2M *5
BGS-				Dark-ON	E3T-FL12 2M *5	E3T-FL14 2M *5
reflective				Light-ON	E3T-FL21 2M *5	E3T-FL23 2M *5
			1 to 30 mm	Dark-ON	E3T-FL22 2M *5	E3T-FL24 2M *5

Note: The mounting holes on M2-mounting Sensors are SUS301 stainless steel.

The model number of the Emitter is expressed by adding an "L" to the set model number in the table. Example: E3T-ST11-L 2M The model number of the Receiver is expressed by adding a "D" to the set model number in the table. Example: E3T-ST11-D 2M *1.

Orders for individual Emitters and Receivers are accepted. (Modifications are required for some models.) Infra-red models are also aveailable. For details, refer to your OMRON website.

Values in parentheses indicate the minimum required distance between the Sensor and Reflector. Models are available either with or without the E39-R37-CA Reflector included. Models with E39-R37-CA Reflector. E3T-SR4□-S Models without Reflector. E3T-SR4□-C *3.

*4

*5. Models with robot (bending-resistant) cable are also available with "R" in the model number. (Example: E3T-ST11R 2M)

OMRON Corporation **Industrial Automation Company**

Tokyo, JAPAN

Contact: www.ia.omron.com

Regional Headquarters OMRON EUROPE B.V.

Sensor Business Unit Carl-Benz-Str. 4, D-71154 Nufringen, Germany Tel: (49) 7032-811-0/Fax: (49) 7032-811-199

OMRON ASIA PACIFIC PTE. LTD. No. 438A Alexandra Road # 05-05/08 (Lobby 2),

Alexandra Technopark, Singapore 119967 Tel: (65) 6835-3011/Fax: (65) 6835-2711

OMRON ELECTRONICS LLC One Commerce Drive Schaumburg, IL 60173-5302 U.S.A.

Tel: (1) 847-843-7900/Fax: (1) 847-843-7787

OMRON (CHINA) CO., LTD. Room 2211, Bank of China Tower, 200 Yin Cheng Zhong Road, PuDong New Area, Shanghai, 200120, China Tel: (86) 21-5037-2222/Fax: (86) 21-5037-2200

Authorized Distributor:

© OMRON Corporation 2011 All Rights Reserved. In the interest of product improvement, specifications are subject to change without notice. CSM_5_1_0617 Cat. No. E408-E1-01 Printed in Japan (0211)

Pod light