
- Fine-adjustment aids slider positioning.
- Allows step measurement.



SPECIFICATIONS

Metric	ı			
Order No.	Range (mm)	Maximum Permissible Error*1 (mm) • EMPE (outside measurement) • SMPE (inside measurement)	Depth bar	Remarks
532-101* ²	0 - 130	±0.03		with fine
532-102* ²	0 - 180	±0.03	Blade	adjustment
532-103* ²	0 - 280	±0.04		aujustilielit

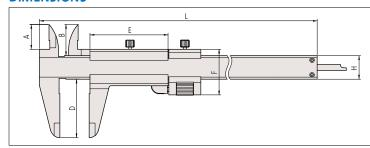
^{*1} Partial Measuring Face Contact Error EMPE/Scale Shift Error SMPE are terms (notations) used in JIS B 7507: 2016, revised based on ISO 13385-1: 2011. The measurement method is the same as before. Refer to page D-40 for details.

Metric/Inch with metric/inch double scale

medie, mei	With metic in double scale							
Order No.	Range (mm)	Accuracy (mm)	Depth bar	Graduation	Remarks			
532-119	0 - 130	±0.03		0.02 mm (0.001 in)	with fine adjustment			
532-120	0 - 180	±0.03	Blade					
532-121	0 - 280	±0.04		(0.001 111)	aujustinent			

DIMENSIONS

D



Range	Α	В	D	Е	F	Н	L
0 - 130 mm/0 - 5 in	17	21.5	40	53.5	31.2	16	229
0 - 180 mm/0 - 7 in	20.5	25	50	53.5	31.2	16	288
0 - 280 mm/0 - 11 in	22	27.5	64	66.5	38	20	404

Unit: mm

Unit: mm

Jaw thickness: 3 mm for 0 to 130 mm/0 to 5 inch and $\,$ 0 to 180 mm/0 to 7 inch models 3.8 mm for 0 to 280 mm/0 to 11 inch model

Vernier Caliper 531 Series — with thumb grip

- The slider moves only when the spring-loaded thumb grip is depressed.
- Allows step measurement.

SPECIFICATIONS

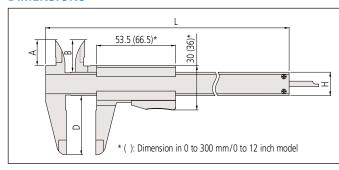
-	Metric	ı			
	Order No.	Range (mm)	Maximum Permissible Error*1 (mm) • EMPE (outside measurement) • SMPE (inside measurement)	Depth bar	Remarks
	531-101 * ²	0 - 150	±0.05		
	531-102* ²	0 - 200	±0.03	Blade	_
	531-103 * ²	0 - 300	±0.08		

^{*1} Partial Measuring Face Contact Error EMPE/Scale Shift Error SMPE are terms (notations) used in JIS B 7507: 2016, revised based on ISO 13385-1: 2011. The measurement method is the same as before. Refer to page D-40 for details.

Metric/Inch with metric/inch double scale

Order No.	Range (mm)	Accuracy (mm)	Depth bar	Graduation	Remarks	
531-122	0 - 150	±0.05		0.05 mm (1/128 in)	with inch/mm conversion label	
531-128		±0.03		0.02 mm (0.001 in)	High accuracy model	
531-108	0 - 200	±0.05	Blade	0.05 mm (1/128 in)	_	
531-129		±0.03]	0.02 mm (0.001 in)	High accuracy model	
531-109	0 - 300	±0.08]	0.05 mm (1/128 in)	_	
531-112		±0.04	1	0.02 mm (0.001 in)	High accuracy model	

DIMENSIONS



Range	А	В	D	Н	L
0 - 150 mm/0 - 6 in	17	21.5	40	16	229
0 - 200 mm/0 - 8 in	20.5	25	50	16	288
0 - 300 mm/0 - 12 in	22	27.5	64	20	404

Jaw thickness: 3 mm for 0 to 150 mm/0 to 6 inch and 0 to 200 mm/0 to 8 inch models 3.8 mm for 0 to 300 mm/0 to 12 inch model



^{*2} Graduation: 0.02 mm

^{*2} Graduation: 0.05 mm